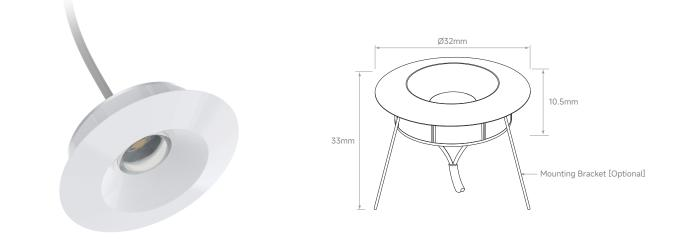


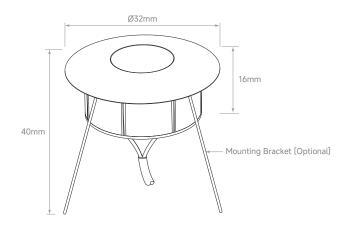
S1 series



Part No of LED King	Power	Current	Lumen (Lm)	Colour	CRI	IP Rang	Beam Angle	Body Color
S1-1W-WW	1VV		130 3000K			White		
S1-1W-CW		350mA	130	6000K	>90 IP20	120°	Silver	
S1-1W-NW	_		130	4000K				Chrome

S2 series

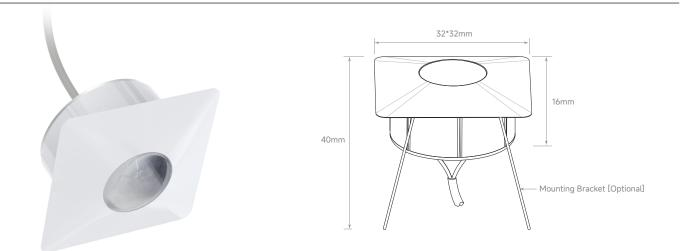




Part No of LED King	Power	Current	Lumen (Lm)	Colour	CRI	IP Rang	Beam Angle	Body Color
S2-1W-WW	1W		110	3000K		IP20	38°	White Silver Chrome
S2-1W-CW		350mA	110	6000K	>90			
S2-1W-NW			110	4000K				



S3 series

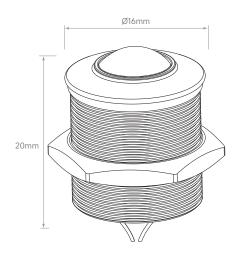


Part No of LED King	Power	Current	Lumen (Lm)	Colour	CRI	IP Rang	Beam Angle	Body Color
S3-1W-WW	1VV		100	3000K		IP20	60°	White Silver
S3-1W-CW		350mA	100	6000K	>90			
S3-1W-NW	-		100	4000K				Chrome





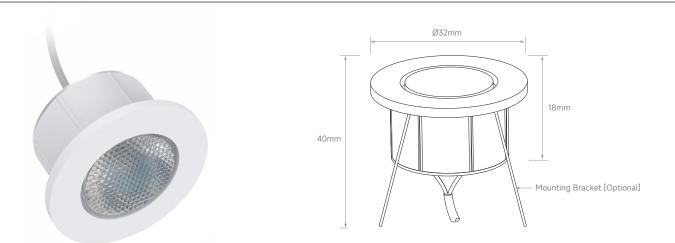




Part No of LED King	Power	Current	Lumen (Lm)	Colour	CRI	IP Rang	Beam Angle	Body Color
S5-1W-WW	1VV		90	3000K		IP20	38°	White Silver
S5-1W-CW		350mA	90	6000K	>90			
S5-1W-NW			90	4000K				Chrome



S8 series

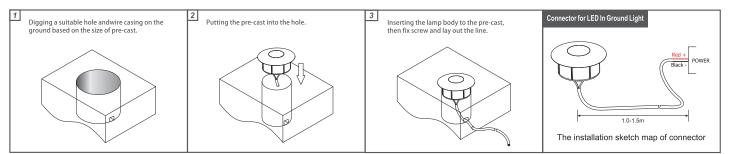


Part No of LED King	Power	Current	Lumen (Lm)	Colour	CRI	IP Rang	Beam Angle	Body Color
S8-1W-WW	1VV		120	3000K	>90 IP20			White
S8-1W-CW		350mA	120	6000K		60°	Silver	
S8-1W-NW			120	4000K				Chrome

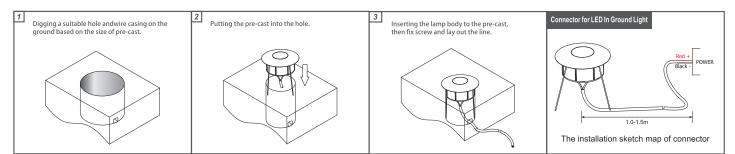




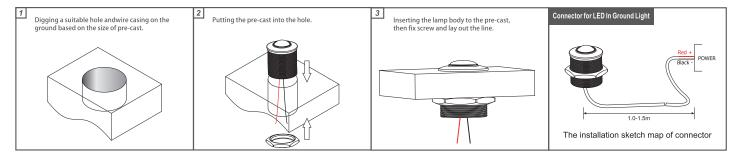
Lighting Installation(Portfolio A)



Lighting Installation(Portfolio B)

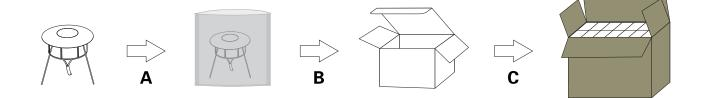


Lighting Installation(S5)



Packing Specification

Туре	Net Weight QTY Gross Weight		Demension	
S1-1W	0.051KG	240PCS	17.2KG	
S2-1W	0.057KG	240PCS	17.8KG	
S3-1W	0.056KG	240PCS	17.6KG	520x280x325mm
S5-1W	0.025KG	480PCS	13.4KG	
S8-1W	0.059KG	240PCS	18.2KG	



A: 1 pcs LED Simple Lamp Inside a pe bag.

B: After 1 PE bag with LED Simple Lamp into a box.

C: Put the 240 box on outer container.