2 Channel Constant Voltage Power Repeater

- 12-36V constant voltage power repeater.
- 2 channel, 8A per channel.
- To receive PWM signal control.
- Power repeater in series or in parallel to expand output unlimitedly.
- Apply to single color or color temperature constant voltage LED strip or module.

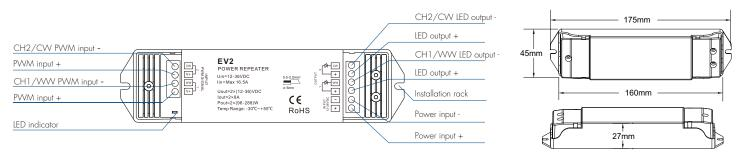


CE RoHS emc LVD

Technical Parameters

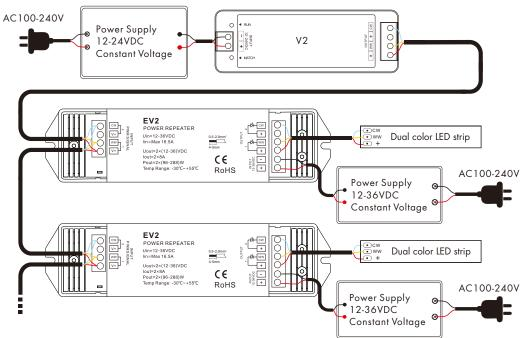
Input and Output		Warranty and Protection		Safety and EMC	
Input voltage	12-36VDC	Warranty	5 years	FAAC - L L L (FAAC)	ETSI EN 301 489-1 V2.2.3
Input current	16.5A	Protection	Reverse polarity Over-heat Short circuit	– EMC standard (EMC)	ETSI EN 301 489-17 V3.2.4
Input signal	PWM			Safety standard(LVD)	EN 62368-1:2020+A11:2020
Output voltage	2 x (12-36)VDC	Environment		Certification	CE,EMC,LVD
Output current	2CH,8A/CH	Operation temperature	Ta: -30 °C ~ +55 °C	Package	
Output power	2 x (96-288)W	Case temperature (Max.)	Tc: +85°C	Size	L178x W50 x H38mm
Output type	Constant voltage	IP rating	IP20	Gross weight	0.129kg

Mechanical Structures and Installations

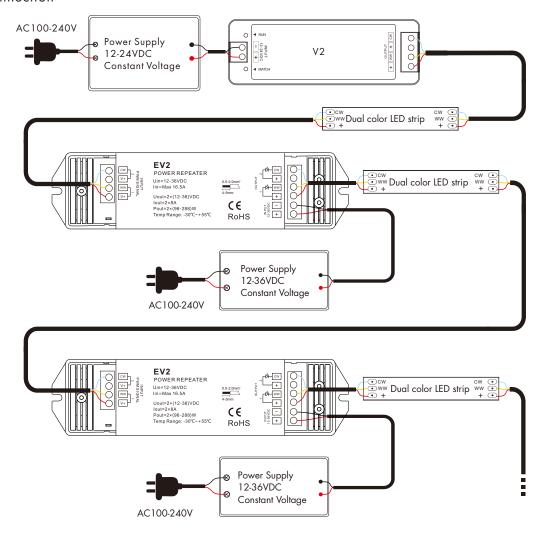


Wiring Diagram

• Parallel connection



• Series connection



Note: If the power repeater is over heat or short circuit, the LED indicator will blink.

Malfunctions analysis & troubleshooting

Malfunctions	Causes	Troubleshooting	
No light	1.No poewr. 2.Wrong connection or insecure.	Check the power. Check the connection.	
Wrong color	1. Wrong connection of WW/CW wires.	1. Reconnect WW/CW wires.	
Uneven intensity between front and rear,with voltage drop	Output cable is too long. Wire diameter is too small. Overload beyond power supply capability. Overload beyond controller capability.	 Reduce cable or loop supply. Change wider wire. Replace higher power supply. Add power repeater. 	

Safety & Warnings

- 1. The product shall be installed and serviced by a qualified person.
- 2. This product is non-waterproof. Please avoid the sun and rain.
- 3. Good heat dissipation will prolong the working life of the controller, Please ensure good ventilation.
- 4. Please check if the output voltage of any power supplies used comply with the working voltage of the product.
- 5. Ensure all wire connections and polarities are correct and secure before applying power to avoid any damages to the LED lights.
- 6. If a fault occurs please return the product to your supplier. Do not attempt to fix this product by yourself.