# 1 Channel Constant Voltage Power Repeater

- 12-24V constant voltage power repeater.
- one channel, 15A.
- To receive PWM signal control.
- Power repeater in series or in parallel to expand output unlimitedly.
- Apply to single color constant voltage LED strip or module.

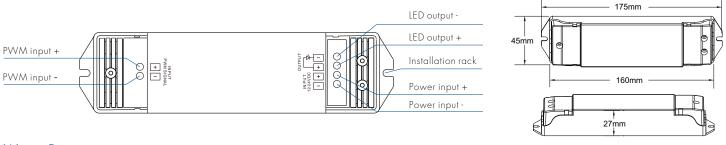


# FC CE RoHS emc LVD

#### **Technical Parameters**

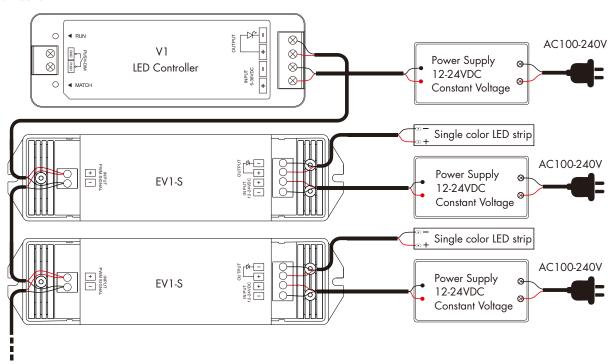
Input and Output		Warranty and Protection	Warranty and Protection		Safety and EMC	
Input voltage	12-24VDC	Warranty	5 years		EN IEC 55015:2019+A11:2020 EN 61547:2009	
Input current	15.5A	Protection	Reverse Polarity	— EMC standard (EMC)	EN IEC 61000-3-2:2019+A1:2021 EN 61000-3-3:2013+A1:2019	
Input signal	PVVM			Safety standard(LVD)	EN 61347-1:2015+A1:2021 EN 61347-2-13:2014+A1:2017	
Output voltage	12-24VDC	Environment		Certification	CE,EMC,LVD	
Output current	15A	Operation temperature	Ta: -30°C ~ +55°C	Package		
Output power	180-360W	Case temperature (Max.)	Tc: +85°C	Size	L178 x W50 x H38mm	
Output type	Constant voltage	IP rating	IP20	Gross weight	0.119kg	

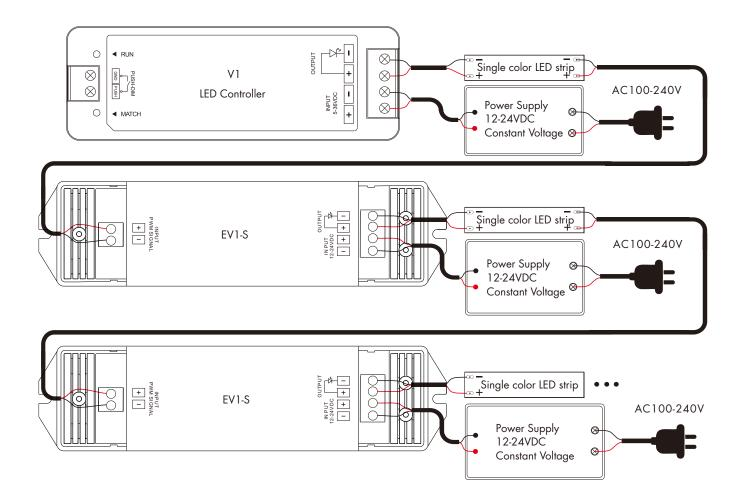
### Mechanical Structures and Installations



## Wiring Diagram

#### • Parallel connection





## Malfunctions analysis & troubleshooting

Malfunctions	Causes	Troubleshooting	
No light	No power. Wrong connection or insecure.	Check the power. Check the connection.	
Uneven intensity between front and rear,with voltage drop	Output cable is too long. Wire diameter is too small. Overload beyond power supply capability. Overload beyond controller capability.	Reduce cable or loop supply. Change wider wire. Replace higher power supply. Add power repeater.	

### Safety & Warnings

- 1. The product shall be installed and serviced by a qualified person.
- 2. This product is non-waterproof. Please avoid the sun and rain.
- 3. Good heat dissipation will prolong the working life of the controller, Please ensure good ventilation.
- 4. Please check if the output voltage of any power supplies used comply with the working voltage of the product.
- 5. Ensure all wire connections and polarities are correct and secure before applying power to avoid any damages to the LED lights.
- 6. If a fault occurs please return the product to your supplier. Do not attempt to fix this product by yourself.